# **Blackpool Council - Children's Services**

## Revenue summary - budget, actual and forecast:

	BUDGET		VARIANCE					
		2016/17						
FUNCTIONS OF THE SERVICE	ADJUSTED	EXPENDITURE	PROJECTED	FORECAST	F/CAST FULL	(UNDER)/OVER		
	CASH LIMITED	APR - OCT	SPEND	OUTTURN	YEAR VAR.	SPEND B/FWD		
	BUDGET		_		(UNDER) / OVER			
	£000	£000	£000	£000	£000	£000		
CHILDREN'S SERVICES								
NET EXPENDITURE								
LOCAL SCHOOLS BUDGET - ISB	20,702	12,900	7,802	20,702	-	-		
LOCAL SCHOOLS BUDGET - NON DELEGATED	447	447	-	447	-	-		
LIFELONG LEARNING & SCHOOLS	21,983	11,158	10,981	22,139	156	-		
EARLY HELP FOR CHILDREN AND FAMILIES	297	99	149	248	(49)	-		
CHILDREN'S SOCIAL CARE	116	67	49	116	-	-		
BUSINESS SUPPORT AND RESOURCES	368	221	147	368	-	-		
DEDICATED SCHOOL GRANT	(44,721)	(26,903)	(17,905)	(44,808)	(87)	-		
CARRY FORWARD OF DSG	(192)	-	(212)	(212)	(20)	-		
TOTAL DSG FUNDED SERVICES	(1,000)	(2,011)	1,011	(1,000)	-	-		
CHILDRENS SERVICES DEPRECIATION	3,236	1,604	1,632	3,236	-	-		
LIFELONG LEARNING & SCHOOLS	3,768	1,133	2,848	3,981	213	-		
EARLY HELP FOR CHILDREN AND FAMILIES	3,860	1,179	2,411	3,590	(270)	-		
CHILDREN'S SOCIAL CARE	25,250	16,782	12,407	29,189	3,939	-		
CHILDRENS SAFEGUARDING	1,498	612	935	1,547	49	-		
BUSINESS SUPPORT AND RESOURCES	1,922	1,123	792	1,915	(7)	-		
LOCAL SERVICES SUPPORT GRANT	-	(11)	(8)	(19)	(19)	-		
EDUCATION SERVICES GRANT	(874)	(401)	(390)	(791)	83	-		
TOTAL COUNCIL FUNDED SERVICES	38,660	22,021	20,627	42,648	3,988	-		
TOTAL CHILDREN'S SERVICES	37,660	20,010	21,638	41,648	3,988	-		

# **Commentary on the key issues:**

## **Directorate Summary – basis**

The Revenue summary (above) lists the latest outturn projection for each individual service within
the Children's Services Directorate against their respective, currently approved, revenue budget.
Forecast outturns are based upon actual financial performance for the first 7 months of 2016/17
together with predictions of performance, anticipated pressures and efficiencies in the remainder
of the financial year, all of which have been agreed with each head of service.

#### **Dedicated Schools Grant Funded Services**

The Dedicated Schools Grant (DSG) is the funding stream that supports the Schools Budget, which
includes amounts that are devolved through the Individual School Budget (ISB), together with
centrally-retained pupil-related services as listed in the revenue summary. Any under or
overspends against services funded by the DSG will be carried forward to 2017/18 and, in the case
of overspends, become the first call on the grant in that year.

### **Lifelong Learning and Schools**

• Due to increased demand, there is a forecast overspend on the Special Educational Needs Transport budget of £257k, partly offset by small underspends in other areas of the division.

## **Early Help for Children and Families**

• The Early Help Division is forecasting a £270k underspend due to staff vacancies and a saving on the Domestic Abuse contract.

### **Children's Social Care**

- Several commissioning reviews have taken place during the first half of the financial year and progress has been made against the challenging £1.222m 2016/17 PLB savings target that was applied to the Children's Social Care Division. There is a forecast shortfall of £650k due to the ongoing implementation of the review recommendations.
- Additional in-year service pressures, as described below, relating to placements, legal costs and other miscellaneous overspends amount to £3.289m giving a total forecast overspend for the division of £3.939m.
- The number of Looked After Children (LAC) in Blackpool has increased by well over 10% in the last year, and, at 509, is currently the highest it has ever been. The number of open cases, which is currently in excess of 2,000, has also reached record levels in recent months. While this figure is starting to reduce, the complexity of the cases being seen means that a corresponding reduction in LAC is unlikely. These pressures in the system reflect national trends, with the Children and Family Court Advisory and Support Service (Cafcass) reporting a 16% increase in care applications between July 2015 and July 2016. At a local level, significant and unusual anti-social behaviour patterns have emerged in the town in recent months which has ultimately led to the commencement of several new residential placements with extensive therapeutic support being required in many cases.
- The Deputy Director of Children's Services carried out an audit of all new admissions into care between April and June 2016 which confirmed that all the children were brought into the system appropriately. Only one of these new placements was due to a family moving into the Blackpool area.
- Average placement costs have continued to increase, and this is partly due to a shortage of quality providers which is being seen nationally as highlighted in Martin Narey's recent governmentcommissioned report, Residential Care in England. This creates significant commissioning challenges in terms of negotiating weekly placement rates that offer value for money.
- A breakdown of the budgeted, current and projected placements is shown in the table below:

IFA budgeted numbers (fte)		65.0
IFA current (headcount)		84.0
IFA projected numbers (fte)		75.8
Increased numbers pressure	£	535,155
Increased placement rate pressure	£	20,180
Independent Fostering Agency Over Spend	£	555,335
Resi budgeted numbers (fte)		20.0
Resi current numbers (headcount)		32.0
Resi projected numbers (fte)		30.9
Increased numbers pressure	£	1,842,090
Increased placement rate pressure	£	537,310
Residential Over Spend	£	2,379,400
Total Placement Over Spend	£	2,934,735

- In addition to placement pressures, there is a forecast overspend of £294k on the legal and court fees budget. Despite the fact that Blackpool invests more in advocacy services, and has consequently seen less of a spike in care proceedings, than our neighbouring authorities such cases are continuing to rise, increasing from 107 in 2015/16 to a projected figure of 140 for 2016/17.
- A number of solutions to try and mitigate the above pressures are being explored and implemented. Expressions of interest for three innovation bids were submitted to the Department for Education (DfE) in July, which proposed new ways of working in partnership with neighbouring authorities as well as local providers and partners to support children with complex and therapeutic needs. While we now know that at least two of these bids were not successful, a further round of innovation funding has recently been announced by the government for which Blackpool will certainly be bidding. Work is also taking place in-house to redesign and strengthen services, including the creation of the Vulnerable Adolescent Hub which will offer a single point of contact for young people, and the conversion of one of our children's homes into an adolescent support unit, or 'crash-pad', which will both support young people on the edge of care and provide short-term crisis care. In addition, now that the division's internal reviews are nearing completion, there will be a refocus of the children's commissioning team on the local provider market, in an attempt to drive down placement costs. The Council's internal audit department recently carried out a review of external placements (the final report with recommendations is pending), and a review of children's legal costs is planned.

#### **Education Services Grant**

 From April 2013, the education functions provided by local authorities have been funded from the Education Services Grant (ESG). The Council receives £77 per pupil in relation to the pupils in schools maintained by the authority plus £15 for each pupil in all schools and academies in respect of responsibilities retained for every pupil within our boundary. A shortfall in grant of £83k is included in the forecast overspend, relating to the anticipated loss of funding due to in-year academy conversions.

### Summary of the Children's Services financial position

As at the end of October 2016 the Children's Services Directorate is forecasting an overspend of £3.988m for the financial year to March 2017.

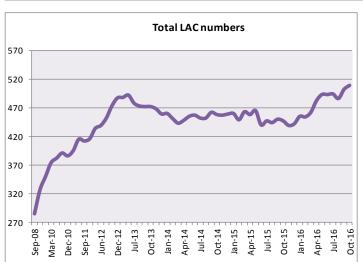
Budget Holder - Mrs D Curtis, Director of People (Statutory Director of Children's Services)

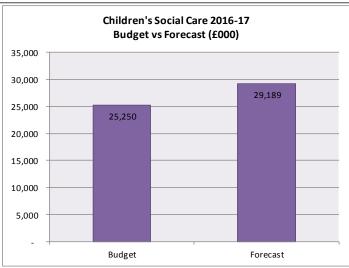
### **Children's Social Care Trends**

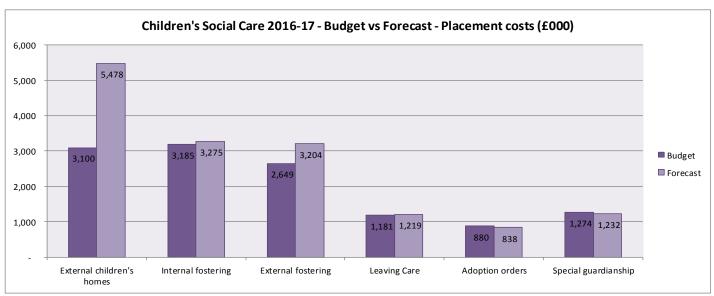
	External Placements					Total			Internal Fostering			Total LAC	
Date	Fostering		Residential		iotai			internal Postering			Numbers		
Date	FTE	£000's	£ per placement	FTE	£000's	£ per placement	FTE	£000's	£ per placement	FTE	£000's	£ per placement	No.
Mar-11	22.69	860	37,912	36.73	3,536	96,272	59.42	4,396	73,983	303.23	3,329	10,977	395
Jun-11	29.54	1,108	37,508	33.62	3,430	102,023	63.16	4,538	71,849	303.23	3,329	10,977	395
Sep-11	30.35	1,129	37,191	33.90	3,457	101,982	64.25	4,586	71,376	316.95	3,527	11,128	412
Dec-11	31.91	1,184	37,118	35.16	3,580	101,808	67.07	4,764	71,031	312.85	3,496	11,175	416
Mar-12	32.68	1,223	37,424	34.27	3,488	101,780	66.95	4,711	70,366	315.07	3,507	11,131	434
Jun-12	49.27	1,816	36,858	36.47	3,710	101,727	85.07	5,526	64,958	296.18	3,480	11,750	439
Sep-12	53.37	1,903	35,657	36.70	4,264	116,185	90.07	6,167	68,469	290.42	3,345	11,518	452
Dec-12	55.80	1,987	35,611	38.08	4,498	118,121	93.88	6,485	69,080	290.55	3,372	11,606	487
Mar-13	57.36	2,028	35,355	38.89	4,645	119,447	96.25	6,673	69,330	291.27	3,377	11,594	488
Jun-13	71.93	2,604	36,202	30.01	3,349	111,596	101.94	5,953	58,400	298.00	3,542	11,887	492
Sep-13	70.51	2,515	35,667	29.05	3,240	111,523	99.56	5,754	57,801	293.58	3,496	11,908	472
Dec-13	68.22	2,494	36,560	29.02	3,398	117,073	97.24	5,892	60,592	292.11	3,455	11,828	459
Mar-14	72.82	2,480	34,058	29.76	3,525	118,473	102.57	6,005	58,547	295.49	3,474	11,757	443
Jun-14	70.35	2,527	35,928	24.74	2,537	102,561	95.09	5,065	53,265	266.65	3,422	12,833	457
Sep-14	69.41	2,614	37,655	23.09	2,799	121,210	92.50	5,412	58,513	258.39	3,248	12,570	462
Dec-14	68.73	2,664	38,760	23.09	2,870	124,281	91.83	5,534	60,268	265.56	3,313	12,474	459
Mar-15	71.13	2,856	40,155	23.23	2,993	128,868	94.36	5,850	61,992	262.93	3,253	12,374	463
Jun-15	71.30	2,896	40,625	22.02	3,254	147,777	93.32	6,150	65,909	250.74	3,144	12,541	440
Sep-15	71.48	2,862	40,040	26.39	3,772	142,934	97.87	6,634	67,785	251.13	3,151	12,549	450
Dec-15	71.41	2,945	41,243	26.60	3,862	145,196	98.00	6,807	69,455	250.66	3,115	12,428	442
Mar-16	72.39	3,056	42,215	27.09	3,958	146,120	99.48	7,014	70,512	250.97	3,125	12,453	462
Jun-16	73.79	3,110	42,145	25.62	4,025	157,136	99.41	7,135	71,778	256.45	3,239	12,630	493
Sep-16	75.24	3,216	42,750	31.40	5,337	169,996	106.64	8,554	80,216	255.78	3,245	12,688	502
Oct-16	76.29	3,204	41,998	32.09	5,480	170,757	108.38	8,684	80,121	257.70	3,275	12,709	509

#### Note:

The variance between the current total number of Looked After Children (509) and the total internal fostering and external placement numbers (366) is children with care orders, adoption placements etc. They are still classed as LAC but do not incur any commissioned costs.







# Appendix 3 (i)

